Cute puppy with bandana

Cross stitch chart



Design size: 100 x 100 stitches

To determine the size of a cross stitch design in centimeters or inches when you have the dimensions in stitches (like " 100×100 stitches"), you need to know the count of the fabric you're using. The count of the fabric refers to how many stitches you can make per inch (or per centimeter).

Here's how you can calculate the size:

Identify the Fabric Count: This is usually indicated on the fabric packaging. Common counts are 11, 14, 16, 18, 22, etc., which means 11, 14, 16, 18, 22 stitches per inch, respectively.

Calculate the Size in Inches:

Divide the number of stitches by the fabric count.

For example, if your design is 100×100 stitches on 14-count fabric, the size would be 100 stitches / 14 stitches per inch = approximately 7.14 inches on each side.


Calculate the Size in Centimeters:


There are approximately 2.54 centimeters in an inch.

So, using the example above, 7.14 inches * 2.54 cm/inch = approximately 18.14 centimeters on each side.

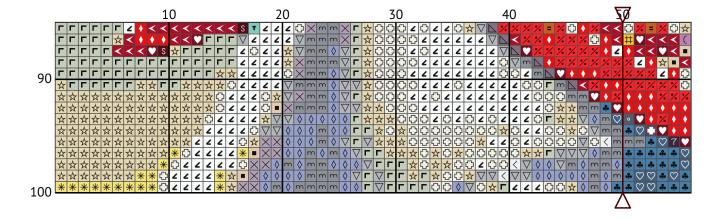
Remember, the higher the count number, the smaller the stitches will be, and thus, the design will be more compact. Conversely, a lower count number means larger stitches and a larger design. Always ensure you have enough fabric around the design for framing or finishing.


©2023 Copyright csp.beehiiv.com





©2023 Copyright csp.beehiiv.com





Floss list for crosses

N	Symbol		Number	Name	Stitches
1	<	<	DMC BLANK	White	22
2	∇	∇	DMC 02	Tin	191
3	m	m	DMC 03	Tin - Medium	197
4	7	7	DMC 29	Eggplant	100
5	4		DMC 34	Fuchsia - Dark	55
6			DMC 154	Grape - Very Dark	93
7	\Diamond	\Diamond	DMC 159	Gray Blue - Light	130
8	<	<	DMC 304	Red - Medium	235
9	>	>	DMC 310	Black	125
10	0	0	DMC 317	Pewter Gray	52
11	//	//	DMC 355	Terra Cotta - Dark	272
12	*	\star	DMC 368	Pistachio Green - Light	4
13	*	•	DMC 518	Wedgwood - Light	303
14	0	0	DMC 550	Violet - Very Dark	20
15	\Box	\bigcup	DMC 553	Violet	42
16	*	•	DMC 666	Red - Bright	195
17	\Rightarrow	\Rightarrow	DMC 712	Cream	451
18	#	#	DMC 743	Yellow - Medium	196
19	•	V	DMC 777	Raspberry - Very Dark	420
20	S	S	DMC 814	Garnet - Dark	291
21	\Diamond	\Diamond	DMC 931	Antique Blue - Medium	136
22	T	T	DMC 964	Seagreen - Light	354
23	=	=	DMC 976	Golden Brown - Medium	391
24	•		DMC 3770	Tawny - Very Light	119
25	\bigcirc	\bigcirc	DMC 3865	Winter White	662
26	4	4	DMC B5200	Snow White	1019
27			DMC 930	Antique Blue - Dark	118
28			DMC 995	Electric Blue - Dark	911
29	٠	•	DMC 3041	Antique Violet - Medium	95
30	ightharpoons		DMC 3042	Antique Violet - Light	149

N	Symbol		Number	Name	Stitches
31	Г	Г	DMC 3072	Beaver Gray - Very Light	301
32	*	*	DMC 3078	Golden Yellow - Very Light	157
33	\times	\times	DMC 3743	Antique Violet - Very Light	97
34	%	%	DMC 3801	Melon - Very Dark	148
35	\circ	0	DMC 3817	Celadon Green - Light	32
36	((DMC 3836	Grape - Light	99
37	lacktriangle	X	DMC 3844	Bright Turquoise - Dark	539
38	\uparrow	1	DMC 3845	Bright Turquoise - Medium	425
39	\bowtie	\bowtie	DMC 3846	Bright Turquoise - Light	854